The Ultimate Guide to Training Armadillo Lizards


Before you can start training your armadillo lizard, you need to make sure that it is healthy and well-cared for. This includes providing it with a proper enclosure, diet, and exercise.

- Enclosure: Armadillo lizards need a spacious enclosure that is at least 20 gallons in size. The enclosure should be well-ventilated and have a secure lid. It should also include a hiding place, a basking spot, and a water dish.
- Diet: Armadillo lizards are omnivores and their diet should consist of a variety of insects, fruits, and vegetables. Some good food options include crickets, mealworms, dubia roaches, blueberries, strawberries, and carrots.
- Exercise: Armadillo lizards are active animals and need regular exercise. You can provide them with exercise by letting them run around in a supervised area or by taking them for walks on a leash.

Once your armadillo lizard is healthy and well-cared for, you can start training it. There are a variety of training techniques that you can use, but the most effective methods are positive reinforcement and negative reinforcement.

 Positive reinforcement involves rewarding your armadillo lizard for desired behaviors. This can be done with treats, praise, or petting. Negative reinforcement involves removing something unpleasant when your armadillo lizard exhibits undesired behaviors. This can be done by withholding treats, attention, or affection.

It is important to be patient and consistent when training your armadillo lizard. It may take some time for it to learn new behaviors, but with patience and perseverance, you will be able to train it to do a variety of tricks.



The Ultimate Guide To Training Armadillo Lizards: The Step By Step Guide To Breeding, Caring And Raising Armadillo Lizards Plus Armadillo Girdled Lizard Food, Care And Health Instructions

★★★★ 5 out of 5

Language : English

File size : 647 KB

Text-to-Speech : Enabled

Screen Reader : Supported

Enhanced typesetting: Enabled

Print length : 19 pages

Lending : Enabled



Here are some specific training techniques that you can use:

• Clicker training: Clicker training is a great way to train your armadillo lizard because it is precise and effective. To use clicker training, you will need a clicker and some treats. Start by clicking the clicker and then immediately giving your armadillo lizard a treat. Repeat this process several times until your armadillo lizard associates the clicker with treats. Once your armadillo lizard understands the clicker, you can


- start using it to train it to do specific behaviors. For example, you can click the clicker when your armadillo lizard sits, stays, or comes to you.
- Target training: Target training is another effective way to train your armadillo lizard. To use target training, you will need a target stick and some treats. Start by holding the target stick in front of your armadillo lizard's nose. When your armadillo lizard touches the target stick, click the clicker and give it a treat. Repeat this process several times until your armadillo lizard understands that it should touch the target stick when you hold it in front of its nose. Once your armadillo lizard understands target training, you can start using it to train it to do specific behaviors. For example, you can use target training to teach your armadillo lizard to walk on a leash or to come to you when you call its name.
- Hand feeding: Hand feeding is a great way to bond with your armadillo lizard and to train it to trust you. To hand feed your armadillo lizard, simply hold a treat in your hand and let it eat it. You can also use hand feeding to train your armadillo lizard to do specific behaviors. For example, you can hand feed your armadillo lizard when it sits, stays, or comes to you.

Once your armadillo lizard has mastered the basic training techniques, you can start teaching it more advanced tricks. Some advanced training techniques include:

 Agility training: Agility training is a great way to challenge your armadillo lizard's mind and body. To do agility training, you will need an agility course and some treats. The agility course can be made up of a variety of obstacles, such as tunnels, hurdles, and ramps. Start by teaching your armadillo lizard to navigate the obstacles one at a time. Once your armadillo lizard has mastered the individual obstacles, you can start putting them together into a course.

- Scent training: Scent training is a great way to teach your armadillo lizard to track objects or people. To do scent training, you will need a scent article and some treats. The scent article can be anything that has a strong scent, such as a piece of food or a toy. Start by hiding the scent article in a location that is easy for your armadillo lizard to find. Once your armadillo lizard finds the scent article, click the clicker and give it a treat. Repeat this process several times until your armadillo lizard understands that it should find the scent article when you hide it. Once your armadillo lizard understands scent training, you can start using it to teach it to track objects or people.
- Clicker training for advanced tricks: Clicker training can be used to teach your armadillo lizard a variety of advanced tricks, such as rolling over, playing dead, and jumping through hoops. To teach your armadillo lizard an advanced trick, start by breaking down the trick into smaller steps. For example, to teach your armadillo lizard to roll over, you would first teach it to lie down. Once your armadillo lizard can lie down, you would teach it to roll over to one side. Once your armadillo lizard can roll over to one side, you would teach it to roll over to the other side. By breaking down the trick into smaller steps, you will make it easier for your armadillo lizard to learn.

Training your armadillo lizard can be a rewarding experience. With patience and perseverance, you can teach your armadillo lizard a variety of tricks and behaviors. Just remember to be positive and consistent, and to have fun!



The Ultimate Guide To Training Armadillo Lizards: The **Step By Step Guide To Breeding, Caring And Raising** Armadillo Lizards Plus Armadillo Girdled Lizard Food, Care And Health Instructions

★ ★ ★ ★ ★ 5 out of 5


Language : English File size : 647 KB Text-to-Speech : Enabled Screen Reader : Supported Enhanced typesetting: Enabled Print length : 19 pages Lending : Enabled





Unveiling the Treasures of Greece: Your Essential Travel Guide

A Journey Through Time and Wonder Prepare to be captivated as you delve into the pages of our Greece travel guide, your trusted...



Unleash the Blues Spirit: Dive into "Blues Guitar Songs For Dummies" for an Electrifying Journey

The captivating allure of the blues has mesmerized music enthusiasts for generations, capturing the raw emotions of the human experience. If you're yearning to ignite your own...