# How to Set Up An Oscar Tank: The Ultimate Guide for Beginners




Oscar fish are beautiful and fascinating creatures that make great pets for experienced aquarists. They are relatively easy to care for, but they do have some specific requirements that must be met in Free Download to keep them healthy and happy.

#### **How To Set Up An Oscar Tank**

★★★★ 4.6 out of 5

Language : English

File size : 1813 KB



Text-to-Speech : Enabled
Screen Reader : Supported
Enhanced typesetting : Enabled
Print length : 63 pages
Lending : Enabled



One of the most important things to consider when setting up an Oscar tank is the size of the tank. Oscars are large fish, and they need a tank that is big enough to swim around comfortably. The minimum tank size for an Oscar is 55 gallons, but a 75-gallon tank is ideal.

Once you have chosen a tank, you need to set up the filtration system. Oscars are messy fish, and they produce a lot of waste. A good filtration system will help to keep the water clean and free of harmful bacteria.

The ideal filtration system for an Oscar tank is a canister filter. Canister filters are powerful and efficient, and they can handle the large volume of waste that Oscars produce. If you are on a budget, you can also use a power filter. However, power filters are not as powerful as canister filters, and they may not be able to keep the water as clean.


In addition to a filtration system, you will also need to install a heater in your Oscar tank. Oscars are tropical fish, and they need the water to be kept at a temperature of 75-80 degrees Fahrenheit.

Once you have set up the filtration system and heater, you need to add water to the tank. You should use dechlorinated water, and you should add it slowly to avoid shocking the fish.

Once the tank is full, you can add your Oscar fish. Oscars are social fish, and they should be kept in groups of at least two. However, it is important to make sure that the tank is big enough to accommodate the number of fish that you want to keep.

Once your Oscars are in the tank, you need to feed them. Oscars are carnivores, and they eat a variety of live, frozen, and freeze-dried foods. You should feed your Oscars once or twice a day, and you should only give them as much food as they can eat in a few minutes.

Oscars are relatively easy to care for, but they do require some special care. By following the tips in this article, you can set up an Oscar tank that will provide your fish with a healthy and happy home.



#### **How To Set Up An Oscar Tank**

4.6 out of 5

Language : English

File size : 1813 KB

Text-to-Speech : Enabled

Screen Reader : Supported

Enhanced typesetting : Enabled

Print length : 63 pages


Lending : Enabled





## **Unveiling the Treasures of Greece: Your Essential Travel Guide**

A Journey Through Time and Wonder Prepare to be captivated as you delve into the pages of our Greece travel guide, your trusted...



### Unleash the Blues Spirit: Dive into "Blues Guitar Songs For Dummies" for an Electrifying Journey

The captivating allure of the blues has mesmerized music enthusiasts for generations, capturing the raw emotions of the human experience. If you're yearning to ignite your own...